Quilter Investors





Contents

Helping you invest in uncertain times	5
The advantages of investing early	6
The dangers of inflation	7
The benefits of diversification	8
The importance of investing for the long term	9
The reward of staying invested	10
Next steps	11







The current economic conditions present financial challenges. However, history shows that getting financial advice and investing with a long-term outlook is key to achieving your financial goals. Here is your three-step plan.

1. Get financial advice

Speak to a financial adviser and get some expert advice. They can help to put your mind at ease about whether you're doing the right thing. They can also help to take the emotion out of investing and provide an objective view. It may just be the best investment you ever make.

2. Have a long-term financial plan

Your money needs to be in the right place to recover in value and make a profit if markets go up, so it's important not to sell an investment as a knee-jerk reaction if its value goes down temporarily. It's vital to make a long-term investment plan, stick to it, and don't try to time the market.

3. Make sure your investments are diversified

It's best to invest in a range of different places where your money has a chance to grow. You should always hold some funds in cash in case of an emergency, but other investments offer better growth potential and by spreading money across different investment types, it is possible to avoid exposing your portfolio to undue risk.

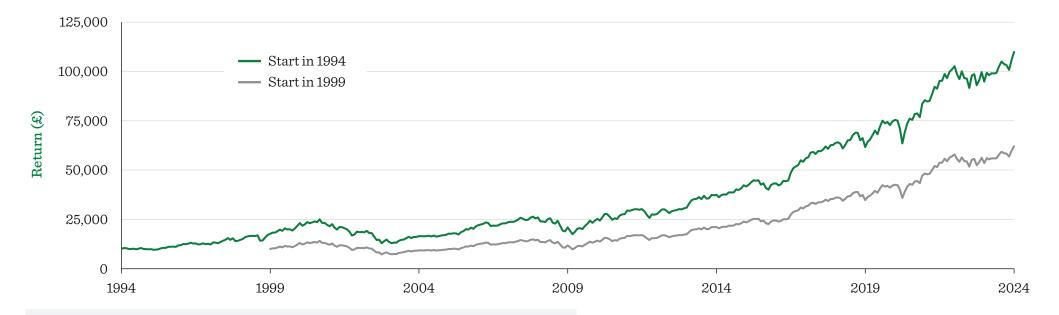
Over the following pages we've put together some helpful charts and diagrams that demonstrate the benefits and advantages of a long-term, diversified approach to investing.

The advantages of investing early



Compound interest – earning interest on your interest – can have an incredible effect on your investments.

The chart below shows the benefits of investing as early as possible. Over the past 30 years, an investor could have accumulated £47,862 more than someone who started investing five years later, even though they both invested £10,000. If the later investor wanted to accumulate the same amount, they would have needed to make an initial investment of £17,713.



Key takeaways

- Invest as early and as soon as you can.
- Grow your investments quicker by earning interest on your interest.
- Avoid withdrawing money to boost the effects of compound interest.

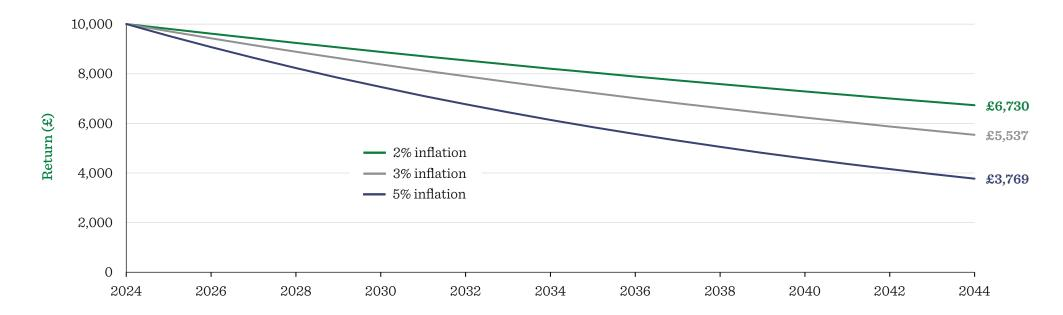
Source: Quilter Investors as at 31 December 2023. Total return in pounds sterling over period 31 December 1993 to 31 December 2023. Based on an initial investment of £10,000 into the MSCI All Country World Index. The information provided is for illustrative purposes only and doesn't represent the past performance of any particular investment. It is not possible to invest directly into an index.

The dangers of inflation



It is tempting to see cash as a safe haven against market volatility, but inflation can be very damaging to your investments.

The chart below demonstrates how inflation of just three percent can reduce the value of cash by almost half over a twenty year period. Inflation can be incredibly corrosive to any savings held in cash.



Key takeaways

- Inflation can be devastating to your savings over the long term.
- ▶ Holding your investments in cash does not provide any protection against inflation.
- Cash should only be held for an emergency or for short- to medium-term income purposes.

Source: Quilter Investors as at 31 December 2023. The information provided is for illustrative purposes only and doesn't represent the past performance of any particular investment.

The benefits of diversification



By spreading your money across different types of assets, it is possible to avoid exposing your investments to undue risk.

The jumble of colours below – with each colour representing a different type of asset – shows how varied the performance of equities (company shares), bonds, and property has been over the past 10 years. There is no guarantee that the investment that is top in one year will perform well in the next.

	2014	2015	2016	2017	2018	2019	2020	2021	2022	2023
Best	US equities	Japan equities	US equities	China equities	UK property	US equities	China equities	US equities	Cash	US equities
	China equities	UK property	Emerging markets equities	Emerging markets equities	US equities	Global equities	Asia Pacific ex Japan equities	Global equities	UK equities	Global equities
Return (%)	UK property	Europe ex UK equities	Global equities	Asia Pacific ex Japan equities	Cash	Europe ex UK equities	US equities	UK equities	Japan equities	Europe ex UK equities
	Global equities	US equities	Asia Pacific ex Japan equities	Europe ex UK equities	Global bonds	China equities	Emerging markets equities	Europe ex UK equities	Asia Pacific ex Japan equities	Japan equities
	Asia Pacific ex Japan equities	Global equities	Japan equities	Global equities	Global equities	UK equities	Global equities	UK property	Europe ex UK equities	UK equities
	Global bonds	Global bonds	China equities	Japan equities	Global equities	Global bonds				
	Emerging markets equities	Cash	Europe ex UK equities	UK equities	Asia Pacific ex Japan equities	Asia Pacific ex Japan equities	Europe ex UK equities	Cash	UK property	Cash
	Japan equities	UK equities	UK equities	US equities	Emerging markets equities	Emerging markets equities	Global bonds	Emerging markets equities	US equities	Emerging markets equities
Worst	Cash	China equities	Global bonds	UK property	Europe ex UK equities	Global bonds	Cash	Global bonds	Emerging markets equities	Asia Pacific ex Japan equities
	UK equities	Asia Pacific ex Japan equities	Cash	Global bonds	UK equities	Cash	UK property	Asia Pacific ex Japan equities	China equities	UK property
	Europe ex UK equities	Emerging markets equities	UK property	Cash	China equities	UK property	UK equities	China equities	Global bonds	China equities

Key takeaways

- > Spread your money across a range of different investments to reduce risk.
- Don't assume that the past performance of an investment will reflect its future performance.
- Investing in a range of assets is likely to be more successful than trying to pick just one or two.

Source: Quilter Investors as at 31 December 2023. Total return, percentage growth in pounds sterling. Discrete annual returns over the period 1 January 2014 to 31 December 2023. Global bonds is represented by the Bloomberg Global Aggregate Index; UK equities is represented by the MSCI United Kingdom All Cap; UK property is represented by the IA UK Direct Property sector average; Global equities is represented by the MSCI United Kingdom All Cap; UK property is represented by the MSCI China Index; Emerging markets equities is represented by the MSCI Emerging Markets) Index; Europe ex UK equities is represented by the MSCI Japan Index; US equities is represented by the MSCI Japan Index; US equities is represented by the MSCI North America Index; Asia Pacific ex Japan equities is represented by the MSCI AC Asia Pacific Ex Japan Index; and Cash is represented by the Bank of England Base Rate. The information provided is for illustrative purposes only and doesn't represent the past performance of any particular investment. It is not possible to invest directly into an index.

The importance of investing for the long term



 $Investing \ with \ a \ long-term \ outlook \ is \ the \ best \ way for \ you \ to \ reduce \ the \ impact \ of \ stock \ market \ fluctuations \ and \ to \ grow \ your \ investments \ over \ time.$

The chart below shows that over the long term, there is an upward trend of returns from equities and bonds, despite the short-term volatility caused by major events. In fact, an investment into global equities could have grown by nearly 1,000% over the past 30 years.



Key takeaways

- Don't let short-term blips distract you from your long-term plan.
- People who stay invested are more likely to see their investments recover.
- Investing over the longer term (five years or more) is more likely to be successful.

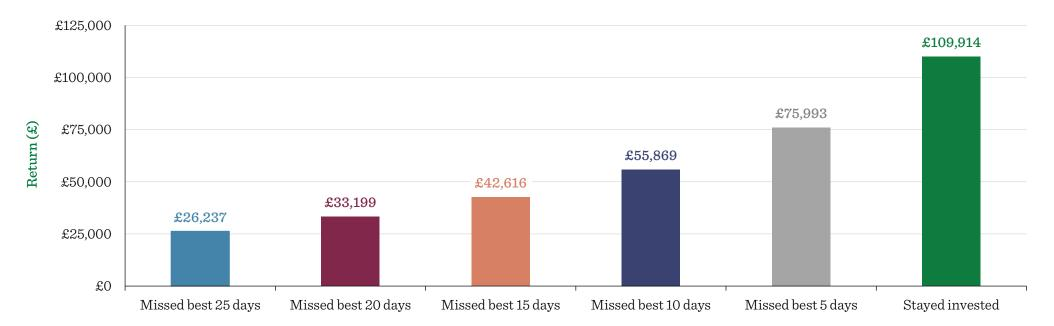
Source: Quilter Investors as at 31 December 2023. Total return in pounds sterling over period 31 December 1993 to 31 December 2023. Based on an initial investment of £10,000. Global equities is represented by the MSCI All Country World Index; Global bonds is represented by the Bloomberg Global Aggregate Index; and Cash is represented by the Bank of England Base Rate. The information provided is for illustrative purposes only and doesn't represent the past performance of any particular investment. It is not possible to invest directly into an index.

The reward of staying invested



During periods of volatility it can be tempting to exit the market but missing just a few of the best days can have a big impact on your overall return.

The chart below shows that someone who stayed invested in global equities over the past 30 years, could have received a potential return more than four times greater than someone who missed the best 25 days.



Key takeaways

- Time in the market is usually more successful than trying to time the market.
- Keeping your money invested means you can benefit from any upsides or bounces.
- Missing just a few good days can significantly reduce how much your investment grows.

Thank you for investing with us

We are dedicated to making sure your investment journey with us is as smooth as possible.

Please visit our website at **www.quilter.com** for all the latest news, views, and portfolio information.

Your financial adviser is on hand to discuss anything related to your investment decisions.

If you are a financial adviser and want to find out more about our solutions, please speak to one of our investment directors on +44 (0)207 167 3700, email us at *enquiries@quilter.com*, or visit our website at *www.quilter.com*

Need additional help reading documents?

More and more of our investors are using screen reading software as a quick and easy way to read their documentation if they are blind, partially sighted, or dyslexic. Alternatively, we can write to you in several alternative formats, such as large print, braille, audio, and OpenDyslexic font.

Find out more about screen readers, accessing your documents online, and our alternative format options at **www.quilter.com/document-help.**

Important information

Past performance is not a guide to future performance and may not be repeated. Investment involves risk. The value of investments and the income from them may go down as well as up and investors may not get back any of the amount originally invested. Because of this, an investor is not certain to make a profit on an investment and may lose money. Exchange rate changes may cause the value of overseas investments to rise or fall.

This communication is issued by Quilter Investors Limited ("Quilter Investors"), Senator House, 85 Queen Victoria Street, London, United Kingdom, EC4V 4AB. Quilter Investors is registered in England and Wales (number: 04227837) and is authorised and regulated by the Financial Conduct Authority (FRN: 208543).

This communication is for information purposes only. Quilter Investors uses all reasonable skill and care in compiling the information in this communication and in ensuring its accuracy, but no assurances or warranties are given. You should not rely on the information in this communication in making investment decisions. Nothing in this communication constitutes advice or personal recommendation.

Any opinions expressed in this document are subject to change without notice and may differ or be contrary to opinions expressed by other business areas or companies within the same group as Quilter Investors as a result of using different assumptions and criteria.

Data from third parties ("Third-Party Data") may be included in this communication and those third parties do not accept any liability for errors and omissions. Therefore, you should make sure you understand certain important information, which can be found at www.quilter.com/third-party-data/. Where this communication contains Third-Party Data, Quilter Investors cannot guarantee the accuracy, reliability or completeness of such Third-Party Data and accepts no responsibility or liability whatsoever in respect of such Third-Party Data.

Published date:

January 2024

Review date:

June 2024